

## THE MADISON

#### 4 BED | 2 BATH



## ELEVATION A



ELEVATION B



ELEVATION C



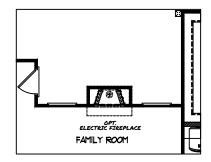
All home and community information (including but not limited to any and all pricing, availability, incentives, floor plans, site plans, features, utility information standards and options assessments, fees, planned amenities, special offerings, conceptual artists' renderings and community development plans, square footage and dimensions) is not guaranteed and remains subject to change, availability or delay without notice. Maps are not to scale. Actual siting of homes will be determined by the site and plot plan. All floorplans are property of the Builder. For any questions, please see a Sales Associate. Sales and Marketing by Tamra Wade Team. **9-29-23** 



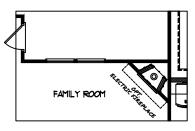


# THE MADISON

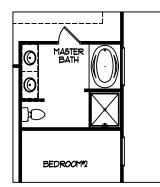
4 BED | 2 BATH



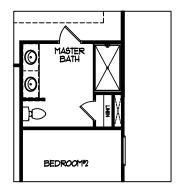
OPT. FIREPLACE



OPT. CORNER FIREPLACE



OPT. MASTER BATH WITH SHOWER AND GARDEN TUB

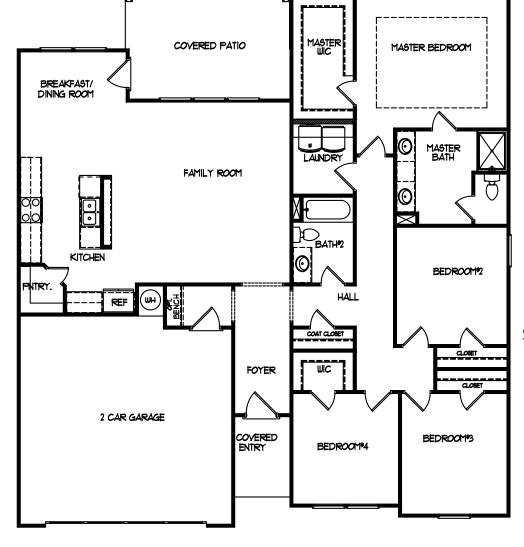


OPT. MASTER BATH SUPER SHOWER



All home and community information (including but not limited to any and all pricing, availability, incentives, floor plans, site plans, features, utility information standards and options assessments, fees, planned amenities, special offerings, conceptual artists' renderings and community development plans, square footage and dimensions) is not guaranteed and remains subject to change, availability of delay without notice. Maps are not to scale. Actual siting of homes will be determined by the site and plot plan. All floorplans are property of the Builder. For any questions, please see a Sales Associate. Sales and Marketing by Tamra Wade Team. **9-29-23** 





### MAIN FLOOR