

## THE LANDON II

4 BED | 3 BATH



#### **ELEVATION A**



**ELEVATION B** 



**ELEVATION C** 

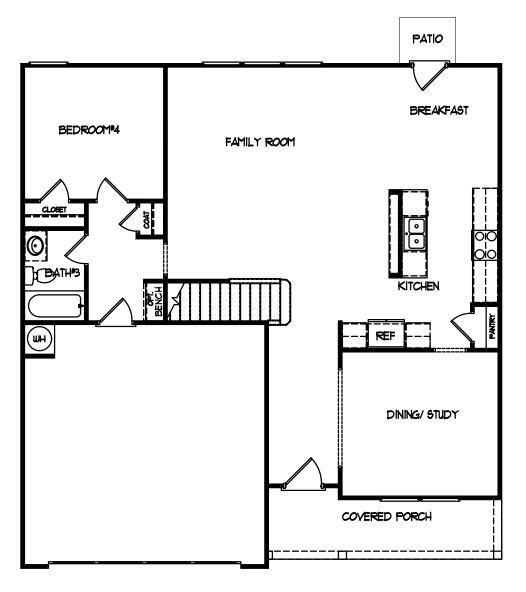


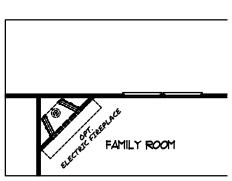




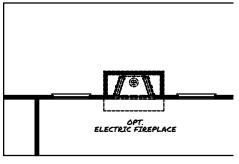
# THE LANDON II

#### 4 BED | 3 BATH





OPT. CORNER FIREPLACE



OPT. FIREPLACE

MAIN FLOOR

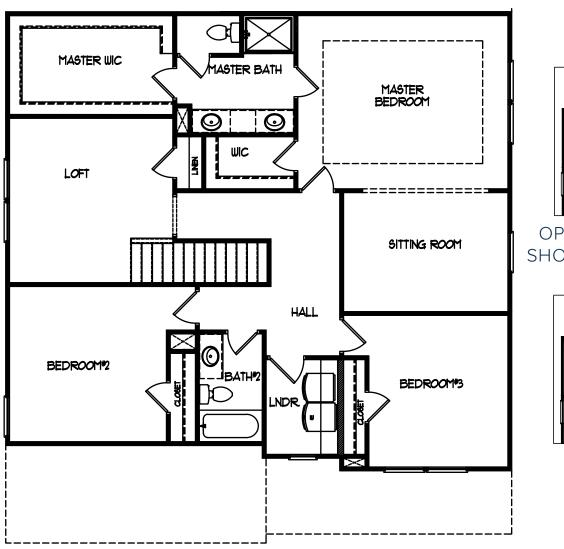


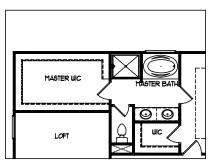




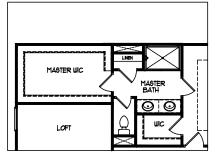
### THE LANDON II

4 BED | 3 BATH





OPT. MASTER BATH WITH SHOWER AND GARDEN TUB



OPT. MASTER BATH SUPER SHOWER

SECOND FLOOR



