

## THE MADISON

4 BED | 2 BATH



## **ELEVATION A**



**ELEVATION B** 



**ELEVATION C** 

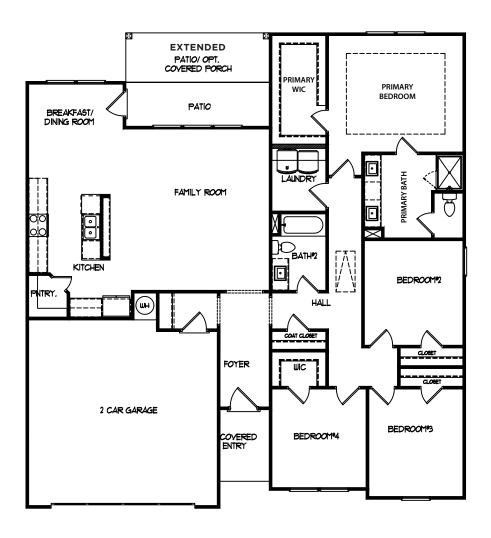




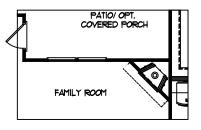


## THE MADISON

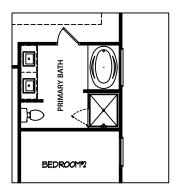
## 4 BED | 2 BATH



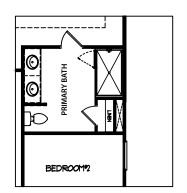
MAIN FLOOR



OPT. CORNER FIREPLACE



OPT. PRIMARY BATH WITH SHOWER AND GARDEN TUB



OPT. PRIMARY BATH SUPER SHOWER



