

## THE MAPLEWOOD

4 BED | 3 BATH



## **ELEVATION B**



**ELEVATION A** 



**ELEVATION C** 



**ELEVATION D** 

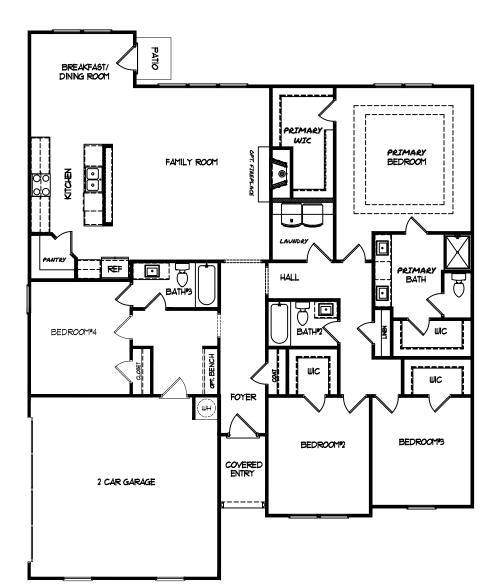




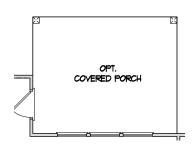


## THE MAPLEWOOD

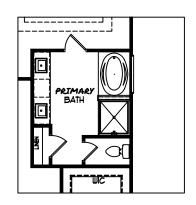
4 BED | 3 BATH



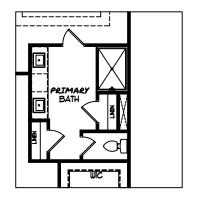




OPT. COVERED PORCH



OPT. PRIMARY BATH WITH SHOWER AND GARDEN TUB



OPT. PRIMARY BATH SUPER SHOWER



