

THE PRESTON

4 BED | 2.5 BATH



ELEVATION A



ELEVATION B



ELEVATION C







THE PRESTON

4 BED | 2.5 BATH DINING FAMILY ROOM OPT. CORNER FIREPLACE PATIO BREAKFAST FAMILY ROOM KITCHEN WH DINING/ STUDY **FOYER** 2 CAR GARAGE COVERED PORCH

MAIN FLOOR

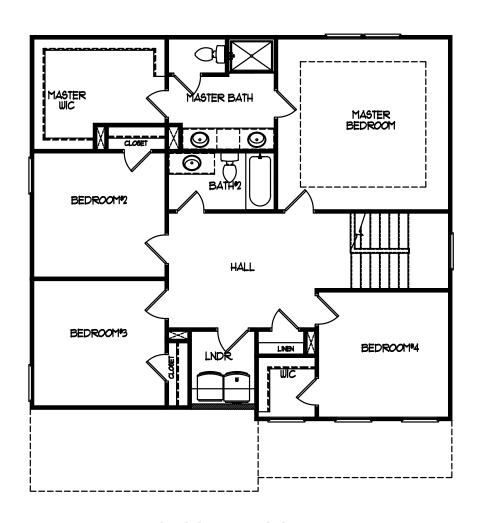


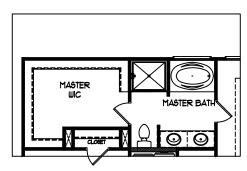




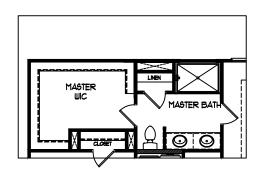
THE PRESTON

4 BED | 2.5 BATH





OPT. MASTER BATH WITH SHOWER AND GARDEN TUB



OPT. MASTER BATH SUPER SHOWER

SECOND FLOOR



